



Pella gives you fewer details to worry about and more ways to delight your customers with a quality fit and finish. We offer exterior trim options designed to complement wood, fiberglass, and vinyl windows and doors from Pella – including factory-applied and factory-finished trim that can dramatically reduce installation time. No matter the home's construction type or architectural style, you can count on Pella for more efficient ways to give your projects distinctive detailing and curb appeal.



### NEW CONSTRUCTION/FULL-FRAME REPLACEMENT

#### **ENDURACLAD® EXTERIOR TRIM**

Factory-applied, low-maintenance aluminum trim.

**✓** WOOD CLAD

#### FRAME EXPANDER

Durable, snap-in trim that is adjustable to field conditions.

**✓** WOOD CLAD

✓ FIBERGLASS

**✓** VINYL







- Prefinished with Pella's tough EnduraClad finish; matches Pella® products.
- Brickmould or 3-1/2" brickmould, 3-1/2" flat, Jefferson or Monroe profiles.

TRIM PROFILES

- · Several sill nose options.
- Custom profiles available.
- · Designed for aluminum-clad wood windows and doors.



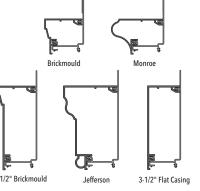


4-1/2" Flat Brickmould and 3-1/2" Flat Casing

- · Prefinished; matches Pella products.
- Provides the look of flat trim.
- Aluminum brickmould can be attached to re-create the look of historical wood brickmould.

· No metal brake required.

- · Cut-to-length kits, 96" or 144" lengths.
- · Available in widths from 1" to 6".
- Receptors are available to provide a finished edge.



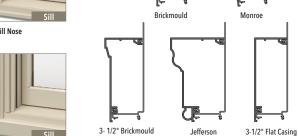




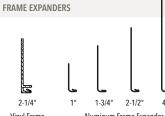
Brickmould Trim and 1/2" Sill Nose



Jefferson Trim and 2" Sill Nose



SILL PROFILES





Expander

**Aluminum Frame Expander Options** for Wood and Fiberglass Products





3-1/2" Flat Casing Trim and 3-1/2" Flat Casing Sill

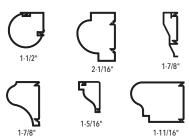


2" Nose with Nose



1" Nose with Nose

ALUMINUM BRICKMOULD WITH CLIP

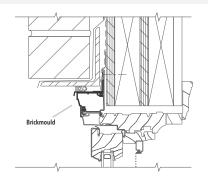




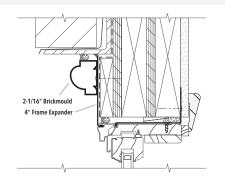


3-1/2" Brickmould Trim and 1" Sill Nose

### HEAD DETAIL

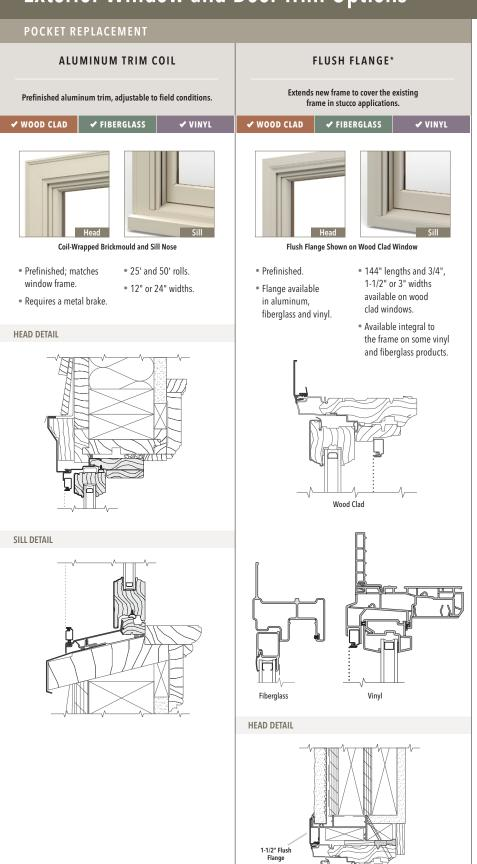


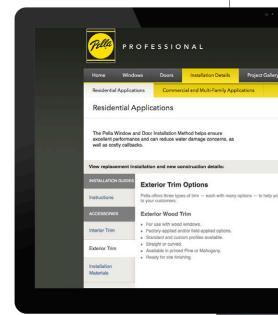
HEAD DETAIL



### NEW CONSTRUCTION/FULL-FRAME REPLACEMENT (Cont.) AZEK® TRIM SURROUNDS ROUGH/SMOOTH WOOD WOOD BRICKMOULD Decay-resistant PVC trim, field-cut EnduraGuard® protected wood brickmould Field-cut, protected, reversible wood trim. or factory-assembled surrounds. available factory-applied or in lineal lengths. **✓** WOOD CLAD **✓** FIBERGLASS **✓** VINYL **✓** WOOD CLAD **✓** FIBERGLASS **✓** WOOD 3-3/8" Flat Casing with Crown Molding 3-1/2" Flat Casing 1-7/8" Brickmould with Rabbet and Double-Hung Sill Nose • Ready for site finishing. Preassembled · Primed and ready • 10' lengths. Available in primed Pine 1-7/8" or 3-1/2" brickmould or flat trim with 1-1/2" surrounds or 9' lengths. for site finishing. or unfinished Mahogany; • 3-1/2" or 5" flat widths, · Cellular PVC material ready for site finishing. or 1-7/8" sill nose/subsill. • 4" or 5" flat trim, or 2" that's impervious to · Grained or smooth 3/4" thickness. brickmould with sill nose. Straight or curved. Designed for wood insects and moisture. appearance. exterior windows and doors only. TRIM PROFILES TRIM PROFILES TRIM PROFILES Crown Molding 2" Brickmould 3-1/2" Brickmould 3-1/2" Brickmould 3-1/2" Flat Casing with Rabbet without Rabbet 3-1/2" Flat Casing 5-1/2" Flat Casing 2" Brickmould 2" Brickmould with Rabbet without Rabbet 3-3/8" Flat Casing 4-3/8" Flat Casing SILL PROFILES SILL PROFILES 1-1/8" Subsill Double-Hung Sill Nose Sill Nose 1-7/8" Subsill HEAD DETAIL HEAD DETAIL HEAD DETAIL 3-1/2" / Flat Casing 2" Brickmould 2" Brickmould

### NEW CONSTRUCTION/SPECIAL CONDITIONS J-CHANNEL TRADITIONAL TRIM 5/8" INTEGRAL FLANGE Factory-applied, integral vinyl flange for use in masonry walls. Factory-applied, integral vinyl trim for use with vinyl siding. Durable, field-cut aluminum snap-in trim. **✓** WOOD CLAD ✓ VINYL ✓ VINYL Pella® 350 Series with J-Channel Brickmould Trim with 1/2" Sill Nose Pella 250 Series with 5/8" Integral Flange · Prefinished; matches Designed for · Prefinished; matches · Custom brickmould · Prefinished; matches Designed for profiles available. window frame. window frame. windows only. window frame. windows only. • Vinyl siding can be • 96" or 144" lengths. • Straight or curved. • Use with wood bucks inserted into the channel. and precast concrete • 3" flat or 1-1/2" sill in masonry walls. brickmould. TRIM PROFILES Head and Jamb Pella 350 Series Pella 350 Series 3-1/2" Flat 3-1/2" Flat Trim Head Trim Jamb SILL PROFILES Pella 250 Series Encompass by Pella® 1/2" Sill Nose Pella 250 Series Encompass by Pella HEAD DETAIL HEAD DETAIL HEAD DETAIL Pella 250 Series J-Channel Pella 250 Series Integral Flange Brickmould Head and Jamb





For detailed drawings, visit installation systems on **pro.pella.com/install.**