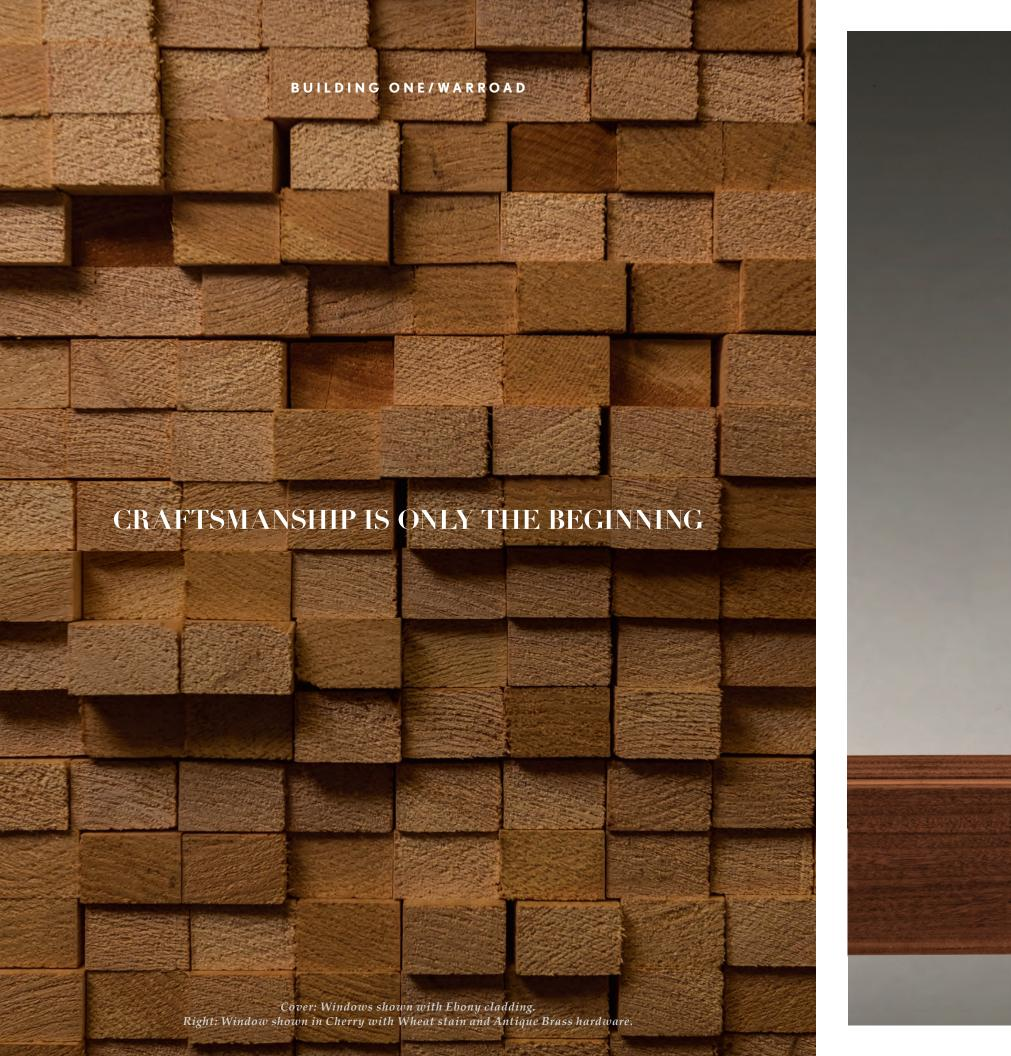
# THE MARVIN ULTIMATE DOUBLE HUNG NEXT GENERATION









MARVIN WINDOWS AND DOORS

## THE MARVIN DIFFERENCE

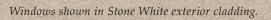
Every Marvin<sup>®</sup> window and door begins with a commitment to craftsmanship. While that means using premium materials, like hand-selected, sustainably sourced lumber, it also means relying on an expert workforce and doing things the right way, every time.

We know quality isn't an accident. It's an attribute that takes consistency.

*Over the years we've constantly gone the extra mile* to ensure quality is built into every product that bears our name. It's the result of tradition, innovation, and expertise united by a responsibility pieces of people's homes.

## ENDLESS DESIGN POSSIBILITIES.

ļ





### ULTIMATE DOUBLE HUNG NEXT GENERATION



## A CONTEMPORARY CLASSIC

The Ultimate Double Hung Next Generation Window is an embodiment of our dedication to the trade of creating windows and doors. Influenced by the rich, historical significance of this window style and inspired by innovative design, each feature is thoughtfully added and each detail is carefully considered.

Window above shown in Designer Black painted interior finish with Matte Black hardware. Right window shown with White painted interior finish and Satin Chrome hardware.



## INTERIOR PRODUCT FEATURES **DESIGNED TO INSPIRE**

1 **RICH WOOD INTERIOR** Offers beauty and warmth with six standard wood species and ten interior finish options.

### 2

NARROW CHECKRAIL

Provides a sleek aesthetic to maximize daylight opening while maintaining historical accuracy.

### 3

DESIGN VERSATILITY

With an array of simulated divided lite patterns, interior and exterior color options, ten hardware finishes, and hundreds of roundtop sizes.

### 4

**EXCLUSIVE AUTOLOCK** Activates when the sashes are closed, locking the window.

### 5 FIRST-RATE ENERGY EFFICIENCY

Meet ENERGY STAR  $^{\circ}$  standards in energy efficiency with multiple glass options for various regions, climates and weather needs.

### 6

SASH BALANCE SYSTEMS Enable smooth operation even at the largest sizes.



### **ENGINEERED FOR PERFORMANCE**

### EXTERIOR PRODUCT FEATURES

### 7

### DURABLE EXTERIOR CLADDING

Made with the industry's highest level of certification, AAMA 2605, extruded aluminum and backed by a 20-year warranty against chalking and fading.

### 8

### ALUMINUM INTER-LOCK

Eliminates drafts and improves the window's overall structural integrity.

9

### **EXPANSIVE SIZES**

Up to 5 feet wide by 10 feet high.

10

### TRADITIONAL SILL BEVEL

The 14-degree bevel provides optimal water management while maintaining a classic look.

11

### SUPERIOR WEATHER PERFORMANCE

The window's performance ratings are top in class, including CW-PG30 through CW-PG50 and LC-PG50 on most sizes and IZ3 certified coastal options.

Right window shown in Suede aluminum cladding.



**GENERATIONS OF TIMELESS DESIGN.** 

Ultimate Double Hung Next Generation Windows and Ultimate Sliding French Doors shown with Ebony cladding and Satin Nickel hardware.

## ELEGANCE EVERY DAY

Every aspect of the Ultimate Double Hung Next Generation Window was created with our customers' needs in mind, including Tilt/Wash mode. Allowing easy access to the exterior glass for cleaning and maintenance, Tilt/Wash mode helps keep every view beautiful.

X

### AUTO-LOCKING HARDWARE

The mechanism automatically locks the window when the sashes are closed and is painter-friendly, allowing easy removal and reattachment for painting without components shifting out of alignment.

Both windows shown in Designer Black painted interior finish with Satin Chrome hardware.

### ULTIMATE INSERT DOUBLE HUNG NEXT GENERATION



## **A WINDOW INTO EFFICIENCY**

This window's frame-in-frame design is built precisely to seamlessly fit into your unique window opening, so there's no need to remove the existing frame or disturb the exterior or interior trim of your house. Ultimate Insert Double Hung Next Generation Windows always fit into your existing space and appear completely integrated into your home.





HALF CIRCLE TRANSOM

Versatile, standing alone or above a double hung. Available in 12 call number sizes.

DOUBLE HUNG A half circle arch allows a dramatic transition. Available in 164 call

RADIUS

OPERATING

number sizes.

Window shown in Pine with Matte Black hardware.

## **ELEGANT ARCHES**

The Ultimate Double Hung Next Generation Window empowers design versatility with round top options

#### EYEBROW TRANSOM

Complements design as a transom or picture. number sizes.



HALF EYEBROW OPERATING SINGLE HUNG



### EYEBROW RADIUS OPERATING DOUBLE HUNG

Available in over 75 call striking beauty. Available classic look. Available in in 189 call number sizes. 192 call number sizes.



## A MODERN INNOVATION

The Marvin® Lift Lock is the next innovation in function, design, and aesthetics for the Marvin Ultimate Single Hung Next Generation Window. Now operating your window is easier than ever; the lift lock unlocks and acts as a handle for raising and lowering the bottom sash. To lock, simply close the bottom sash. Lift Lock Hardware is available with contemporary and traditional styles to complement a range of designs.

*Left window shown in Pine with White painted interior finish and Traditional Lift Lock Hardware in Matte Black.* Left Window above shown in White Oak with Traditional Lift Lock Hardware in Satin Nickel. Right window above shown in Pine with Designer Black painted interior finish and Contemporary Lift Lock Hardware in Satin Nickel.

### **REIMAGINED FROM** THE BOTTOM UP

The Marvin Lift Lock moves the location of the lock from the problem of lock accessibility. Now, operating your window is for raising and lowering the bottom sash. To lock, simply close Ultimate Single Hung Next Generation Window.





## CLASSIC STYLE. VISIONARY EXPRESSION.

2

WING FE





### ULTIMATE DOUBLE HUNG NEXT GENERATION



### SUPERIOR SCREENS

Because no two projects are the same, Marvin® offers a variety of innovative screen and storm window options designed to blend into your window, meet the performance needs of your project, and match the beauty of your home.

> RETRACTABLE SCREEN FULL OR HALF SCREEN TWO-LITE STORM SASH OR SCREEN STORM & SCREEN COMBINATIONS



From the amount of light to give your home to the amount of privacy to give yourself, what you need throughout the day changes. Marvin's interior shades are seamlessly integrated into the window with no edge gaps for light to bleed through and feature top- down/bottom-up operation, letting you choose your exact amount of daylight or privacy. With finish options to match your windows or doors, a precision fit with no visible cords or pulleys, these shades blend into the background when unused. Offering fifteen light-filtering shade colors and five colors that block out light, Marvin<sup>®</sup> shades are designed to accommodate every need. These shades are made with a durable material that holds its pleat through normal use and we offer a 10-year warranty on all fabrics.

#### ULTIMATE DOUBLE HUNG NEXT GENERATION

### SHADED IN SERENITY

Windows shown in Pine with Honey stain and Almond shades.



## ALUMINUM CLADDING **BEAUTY THAT DOESN'T FADE**

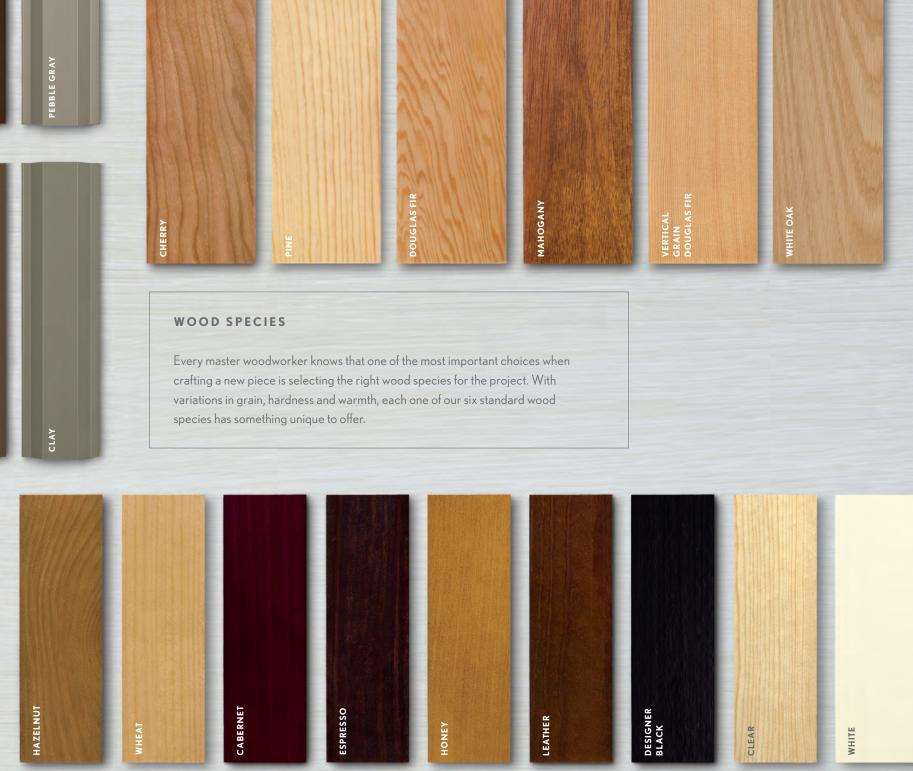
ENHANCE

Our cladding offers color flexibility to meet design goals with durability to protect against the elements. Backed by a 20-year warranty, Marvin's impact resistant extruded aluminum cladding is 3x thicker and much stronger than the industry-standard roll-form aluminum. \*\* Standing out for its extraordinary durability in nineteen spectacular colors, all finished in commercial-grade paint for superior resistance to chalking and fading, our aluminum cladding is designed to last.

HANDCRAFTED

MARVIN

AMERICE



**INTERIOR FINISH OPTIONS** 

UEDE

COCONUT CREAM

GUNMETA

As part of our commitment to only creating the highest-quality windows and doors, every single piece of wood in each of our made-to-order products is conditioned, sanded, and baked during our integrated conditioning and staining process to provide an elegant and lasting finish. With nine stain and paint options to choose from, our customers can receive stunning, ready-to-install windows and doors without the mess, fumes, or inconvenience.

\* Pearlescent Aluminum Cladding

\*\* Some colors may not qualify for the 20-year warranty. For details contact your local dealer. For a copy of the warranty, see MarvinWindows.com



Built around you.

Marvin' Windows and Doors, Warroad, MN 56763. ©2018 Marvin Windows and Doors. All rights reserved. ®Registered trademark of Marvin Windows and Doors. Information regarding status of patent applications, and product features and specifications is subject to change without notice. Colors shown in printed materials are simulations and may not precisely duplicate product or finish colors. Contact your local Marvin dealer to view actual product and finish samples.

Part #19980680. June 2018.

### MARVINWINDOWS.COM

